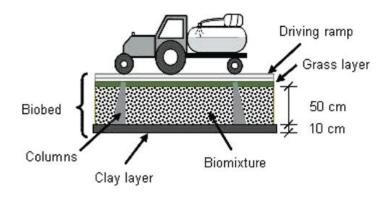
Swedish biobeds revisited. State of the art on their 20th anniversary.



Leticia Pizzul¹, Maria del Pilar¹ Castillo and Eskil Nilsson²

¹ JTI - Swedish Institute of Agricultural and Environmental, Uppsala, Sweden



² Visavi God Lantmannased AB, Vellinge, Sweden

1993: first biobed is built in Sweden

2013: how are they built?

how are they maintained?

how are they functioning?

what do farmers think of them?



Material and method

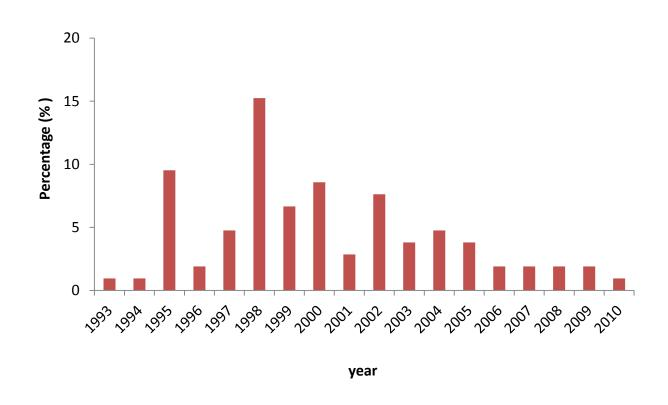
- Anonymous questionnaires
- Sent to 22 offices of the County Administrative Board
- 2010, 2011 and 2012
- Pooled and only questions with answers were considered in the analysis

Results



Results

When was the biobed built?



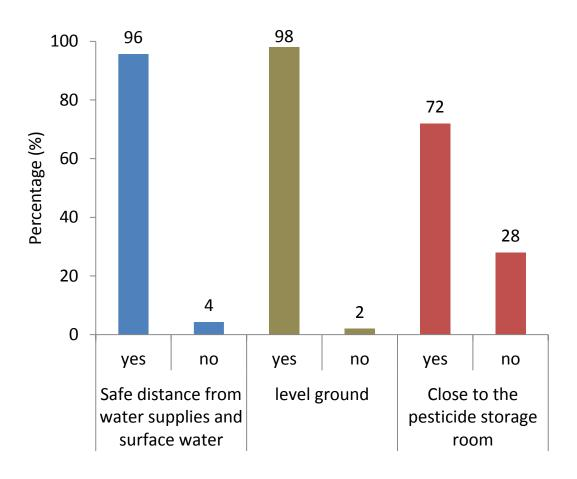


Recommendation Evaluation

 Minimum 15 meter safety distance to watercourses, water supply, drainage wells and at level ground

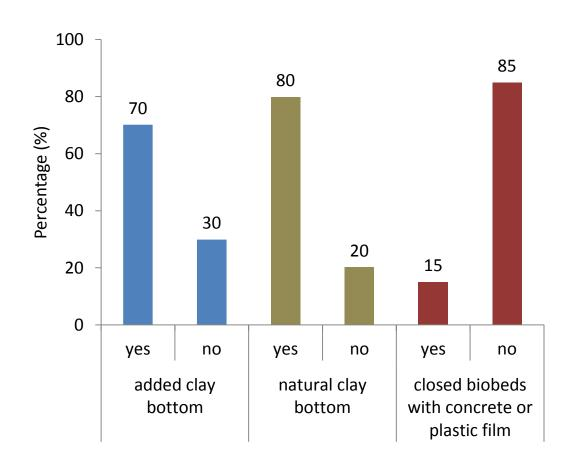
A short distance to the pesticide storage room

Where in the farm?



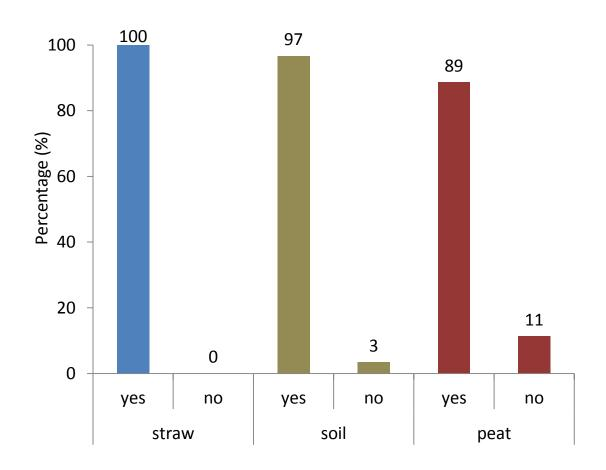
Recommendation	Evaluation
• Minimum 15 meter safety distance to watercourses, water	3/
supply, drainage wells and at level ground	V
A short distance to the pesticide storage room	٧
Presence of a natural clay layer on the bottom or added clay	

Is the clay layer present?



Recommendation	Evaluation
 Minimum 15 meter safety distance to watercourses, water 	
supply, drainage wells and at level ground	٧
A short distance to the pesticide storage room	٧
Presence of a natural clay layer on the bottom or added clay	V
A mixture of soil, peat and straw (25:25:50)	

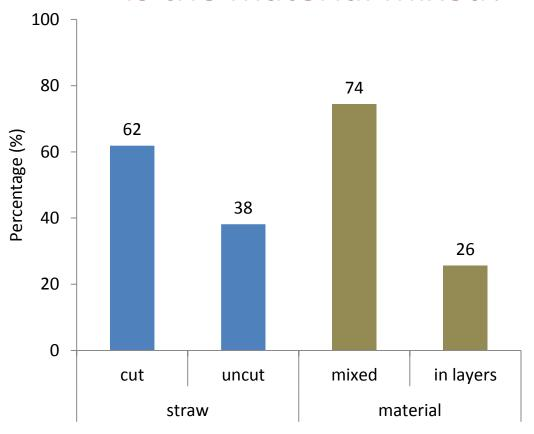
Biomixture: are all the components present?





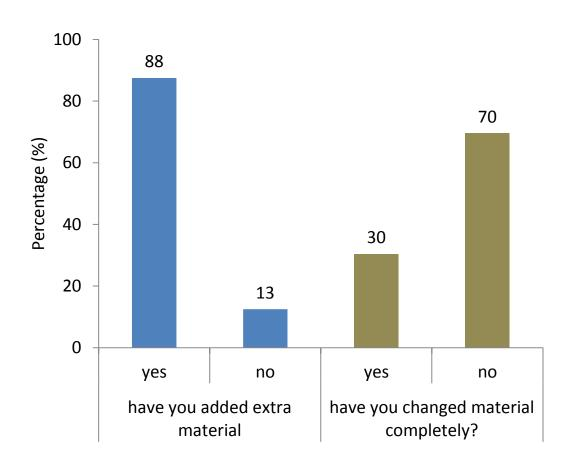
Recommendation	Evaluation
• Minimum 15 meter safety distance to watercourses, water	
supply, drainage wells and at level ground	V
A short distance to the pesticide storage room	٧
Presence of a natural clay layer on the bottom or added clay	V
A mixture of soil, peat and straw (25:25:50)	√?
Chopped straw (5 cm) and mixed material	

Biomixture: is the straw chopped? Is the material mixed?



Recommendation	Evaluation
• Minimum 15 meter safety distance to watercourses, water	
supply, drainage wells and at level ground	V
A short distance to the pesticide storage room	٧
Presence of a natural clay layer on the bottom or added clay	٧
A mixture of soil, peat and straw (25:25:50)	٧?
 Chopped straw (5 cm) and mixed material 	!
New biomix or straw has to be added yearly.	
 Complete change of biomix must be done after 5-8 years. 	

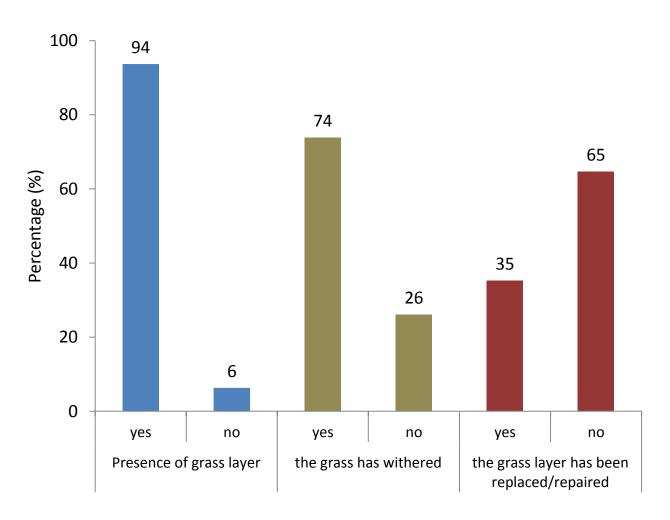
Changes of biomixture



Recommendation **Evaluation** Minimum 15 meter safety distance to watercourses, water supply, drainage wells and at level ground A short distance to the pesticide storage room Presence of a natural clay layer on the bottom or added clay A mixture of soil, peat and straw (25:25:50) Chopped straw (5 cm) and mixed material New biomix or straw has to be added yearly. Complete change of biomix must be done after 5-8 years.

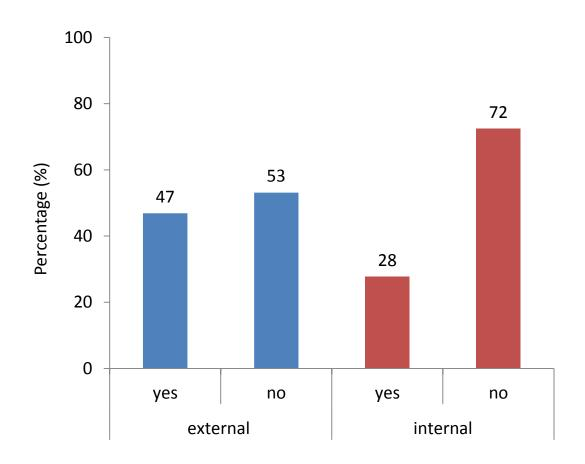
Grass layer kept always green

Grass layer



-	Recommendation	Evaluation
•	Minimum 15 meter safety distance to watercourses, water	_
SU	pply, drainage wells and at level ground	V
•	A short distance to the pesticide storage room	√
•	Presence of a natural clay layer on the bottom or added clay	٧
•	A mixture of soil, peat and straw (25:25:50)	√?
•	Chopped straw (5 cm) and mixed material	į.
•	New biomix or straw has to be added yearly.	V
•	Complete change of biomix must be done after 5-8 years.	!
•	Grass layer kept always green	√?
•	Swedish biobeds are designed as a filling place and not for the	
treatment of big volumes of water		

Is the sprayer washed on the biobed?

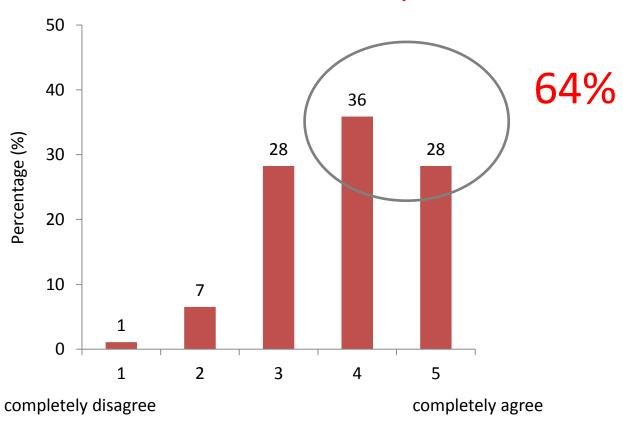


Recommendation	Evaluation
• Minimum 15 meter safety distance to watercourses, water	_
supply, drainage wells and at level ground	V
A short distance to the pesticide storage room	٧
Presence of a natural clay layer on the bottom or added clay	٧
A mixture of soil, peat and straw (25:25:50)	٧?
Chopped straw (5 cm) and mixed material	!
New biomix or straw has to be added yearly.	٧
• Complete change of biomix must be done after 5-8 years.	!
Grass layer kept always green	√?
Swedish biobeds are designed as a filling place and not for the	1
treatment of big volumes of water	

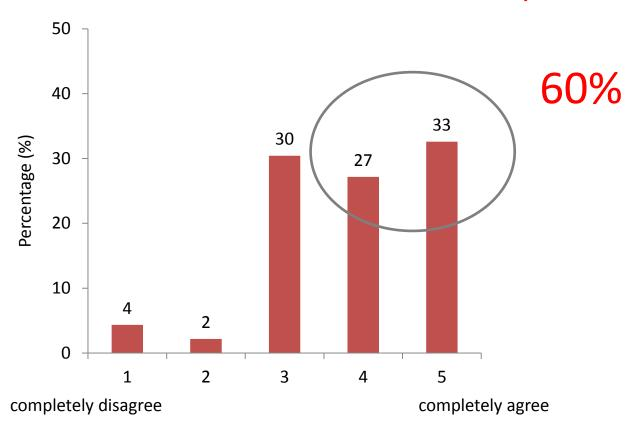
Recommendation	Evaluation
 Minimum 15 meter safety distance to watercourses, water 	
supply, drainage wells and at level ground	V
A short distance to the pesticide storage room	V
Presence of a natural clay layer on the bottom or added clay	√
A mixture of soil, peat and straw (25:25:50)	√?
Chopped straw (5 cm) and mixed material	!
 New biomix or straw has to be added yearly. 	V
 Complete change of biomix must be done after 5-8 years. 	!
Grass layer kept always green	٧?
Swedish biobeds are designed as a filling place and not for the	
treatment of big volumes of water	!
Biobeds should be big enough to include the spraying	٧?
equipment and a working area.	v .

Recommendation	Evaluation
 Minimum 15 meter safety distance to watercourses, water 	
supply, drainage wells and at level ground	V
A short distance to the pesticide storage room	٧
Presence of a natural clay layer on the bottom or added clay	V
A mixture of soil, peat and straw (25:25:50)	٧?
Chopped straw (5 cm) and mixed material	!
New biomix or straw has to be added yearly.	V
• Complete change of biomix must be done after 5-8 years.	!
Grass layer kept always green	√?
Swedish biobeds are designed as a filling place and not for the	
treatment of big volumes of water	:
• Biobeds should be big enough to include the spraying	√?
equipment and a working area.	•

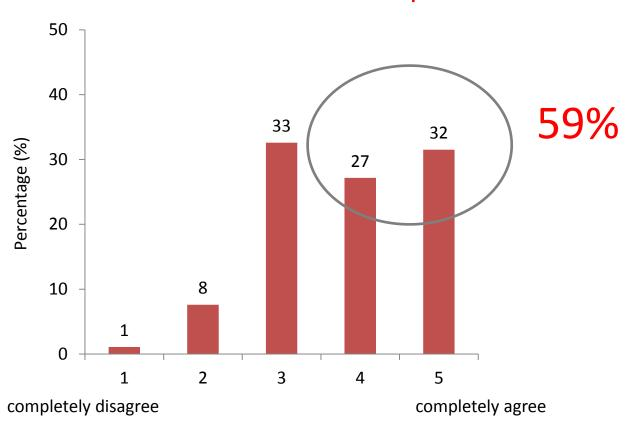
Biobeds are easy to build



Biobeds are environmentally safe

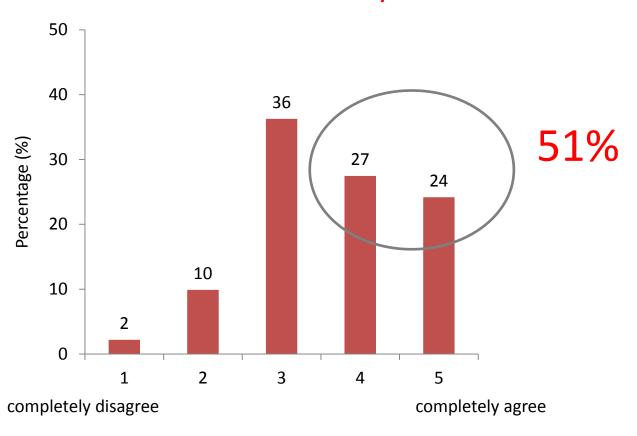


Biobeds are cheap to build



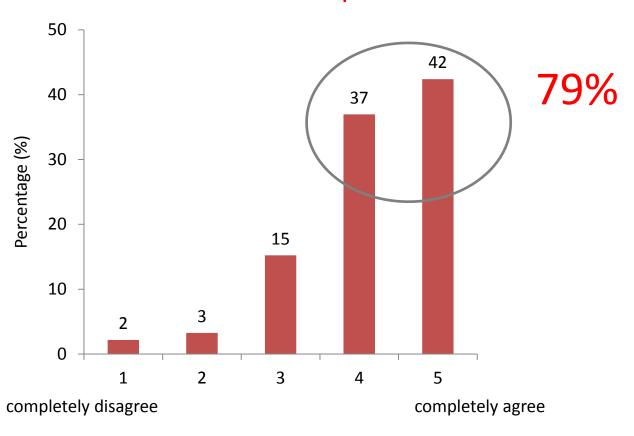


Biobeds are easy to maintain





Biobeds are practical to use





Conclusions and future perspectives

- Biobeds are a good system to handle pesticides, practical and cheap and easy to build
- Biobeds are considered environmentally safe by the farmers
- In general they are built and run properly
- In some cases incorrect preparation, unintended use and lack of maintenance



Conclusions and future perspectives

- Improve how information is communicated and distributed
- Introduction of other types of biobeds (e.g. lined biobeds for higher water loads)
- Evaluate the capacity of the existing biobeds to retain and degrade pesticides

Thank you for your attention